

11+ Years Remaining | 2.00% Annual Increases | Corporate Guaranty (100+ Units)



Marcus & Millichap
THE SULO GROUP

HA PA



OFFERING MEMORANDUM
GREAT FALLS, MONTANA

Urgent Care Moment.

WALK-INS WELCOME

OFFERING SUMMARY



PROPERTY ADDRESS

BestMed Urgent Care

609 10th Avenue

Great Falls, MT 59405

OFFERING SUMMARY

OTTENING SOFTMAKT	
Price:	\$2,657,000
Cap Rate:	6.25%
Net Operating Income:	\$166,033
Building Square Footage:	4,900 Sq Ft
Year Built Renovated:	1960 2000 2021
Lot Size:	+/- 0.34 Acres
LEASE SUMMARY	
Tenant:	Community Care Partners LLC dba Nova Health
Guaranty:	Corporate
Lease Commencement:	7/22/2020
Rent Commencement:	11/1/2021
Lease Expiration:	10/31/2036
Lease Term Remaining:	11+ Years
Lease Type:	Triple Net
Structure & Foundation:	Landlord Responsible
Rental Increases:	2.00% Annually
Renewal Options:	Two, Five-Year
Right of First Refusal:	None

OPERATING DATA						
Year	Start Date	End Date	Annual Rent	Cap Rate		
4	11/1/2024	10/31/2025	\$166,033	6.25%		
5	11/1/2025	10/31/2026	\$169,354	6.37%		
6	11/1/2026	10/31/2027	\$172,741	6.50%		
7	11/1/2027	10/31/2028	\$176,196	6.63%		
8	11/1/2028	10/31/2029	\$179,720	6.76%		
9	11/1/2029	10/31/2030	\$183,314	6.90%		
10	11/1/2030	10/31/2031	\$186,981	7.04%		
11	11/1/2031	10/31/2032	\$190,720	7.18%		
12	11/1/2032	10/31/2033	\$194,535	7.32%		
13	11/1/2033	10/31/2034	\$198,425	7.47%		
14	11/1/2034	10/31/2035	\$202,394	7.62%		
15	11/1/2035	10/31/2036	\$206,442	7.77%		
16-20 (Option 1)	11/1/2036	10/31/2041	\$210,570	7.93%		
21-25 (Option 2)	11/1/2041	10/31/2046	\$232,487	8.75%		
Lease Comments: Annual increases in options						

Lease Comments: Annual increases in options

INVESTMENT HIGHLIGHTS



· Corporate Guaranty from Community Care Partners (100+ Units)

- BestMed began in 2008 with a single clinic with nine employees in Eugene, Oregon. SouthStar Urgent Care was founded in 2011 in Lafayette, Louisiana.
- Today, under the Community Care Partners umbrella, the brands operate over ninety clinics across seven states Oregon, Washington, Montana, Wyoming, Colorado, Louisiana, and Texas.

· 11+ Years Remaining | 2.00% Annual Rental Increases

- The CCP Holdings. LLC corporate guaranteed lease which has over 11 years remaining on initial lease term with two, five-year options to extend, demonstrating their commitment to the site.
- The lease features 2% annual rental increases throughout the initial term and continuing into the option periods, growing NOI and hedging against inflation.

• New 2021 Retrofit | NNN Lease with Limited Landlord Responsibilities

- The subject property was a retrofit for BestMed Urgent Care in 2021 and a strategic location in the main retail corridor in Great Falls. MT.
- The tenant pays for CAM, taxes, and insurance and the landlord's responsibilities are limited to outer four walls & foundation only.
- This property is an ideal, low-management investment for a passive investor.

Strategic Location Benefiting from a Diverse Economy

- Great Falls is located near the junction of the Missouri River and the Rocky Mountain Front, making it a prime spot for regional trade and transportation. It's also within driving distance to major cities like Helena, Billings, and Missoula.
- The city's location provides easy access to major highways, railroads, and even an airport, which is important for businesses that require transportation or shipping.
- Great Falls has a diverse economy that includes manufacturing, agriculture, retail, and healthcare.
 It's home to several large employers, including the Malmstrom Air Force Base, which plays a key role in the local economy. This diversity means that the city is not overly reliant on one sector, which can make it more stable and attractive for commercial investment.





WHY BUY URGENT CARE



Growth

- According to estimates from IBISWorld, the urgent care market will reach roughly \$48 billion in revenue in 2023, a 21% increase from 2019.
- Growth is being fueled by consumers seeking affordable and accessible health care coupled with a well-documented shortage of primary care physicians and aging baby boomer population.
- In 2023, estimates for the total urgent care centers in the United States equate to 11,150 centers. This number expects to continue to grow about 7% annually, according to UCA.
 This number does not included clinics inside retail centers like CVS/ Walgreens/ Walmart or freestanding emergency rooms.

Demand For Healthcare

- Urgent care clinics handle about 89 million patient visits each year.
- Healthcare in the United States is upwards of 17.8 percent of the national gross domestic product (2019)

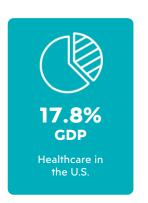
Consumer's Push Towards Convenience

- Convenience in retail centric locations of urgent care centers, convenience in hours of availability and convenience in breadth of services offered. Most urgent care centers offer a one-stop environment from the scope of services, offering pediatric to geriatric evaluations, to on-site diagnostics including imaging and laboratory. Many also dispense prepackaged medications, allowing patients immediate access to dozens of routine and/or generic medications without having to visit a 24-hour off-site pharmacy or wait for the next day to receive necessary medical treatment.

Source: https://www.ucaoa.org/, https://www.ibisworld.com/






























With founding roots in Oregon and Louisiana, Community Care Partners pursues partnerships with like-minded medical professionals to build a platform of high-quality medical care clinics across the United States.

BestMed began in 2008 with a single clinic with nine employees in Eugene, Oregon. SouthStar Urgent Care was founded in 2011 in Lafayette, Louisiana. Today, under the Community Care Partners umbrella, the brands operate over ninety clinics across seven states — Oregon, Washington, Montana, Wyoming, Colorado, Louisiana and Texas.

With its remarkable growth, Community Care Partners has over 1500 team members including over 290 providers to date. Recognizing that culture is a key component of delivering high quality care, we focus first on our team. We create a great environment where team members can realize their full potential and flourish. This enables us to live up to on our promise of delivering care that is personal.

BestMed

Founded in 2008, BestMed is a leading provider of Urgent Care, Primary Care and Occupational Medicine services throughout Oregon, Washington, Montana, Wyoming, Colorado and Texas. With over thirty clinics, we aim to serve our patients and be part of the local community. Our Promise is simple: We deliver Care That Is Personal. We treat our patients how we would like to be treated. Sure that sounds simple, but there are some in the healthcare industry that don't seem to operate that way.

We highlight when things go well, and we hold ourselves accountable if they don't. From aches to X-rays BestMed offers a wide range of urgent care, primary care and occupational medicine services. Our services are available to patients of all ages and our clinics are open after hours seven days a week for your convenience.

TENANT OVERVIEW

No. of Locations: 100+

Year Founded: 2008

Headquarters: Eugene, OR

Website: https://ccpartners.com/

TENANT OVERVIEW

No. of Locations: 30+

Year Founded: 2008

Headquarters: Coburg, OR

Website: https://www.bestmedclinics.com/wyoming-colorado/





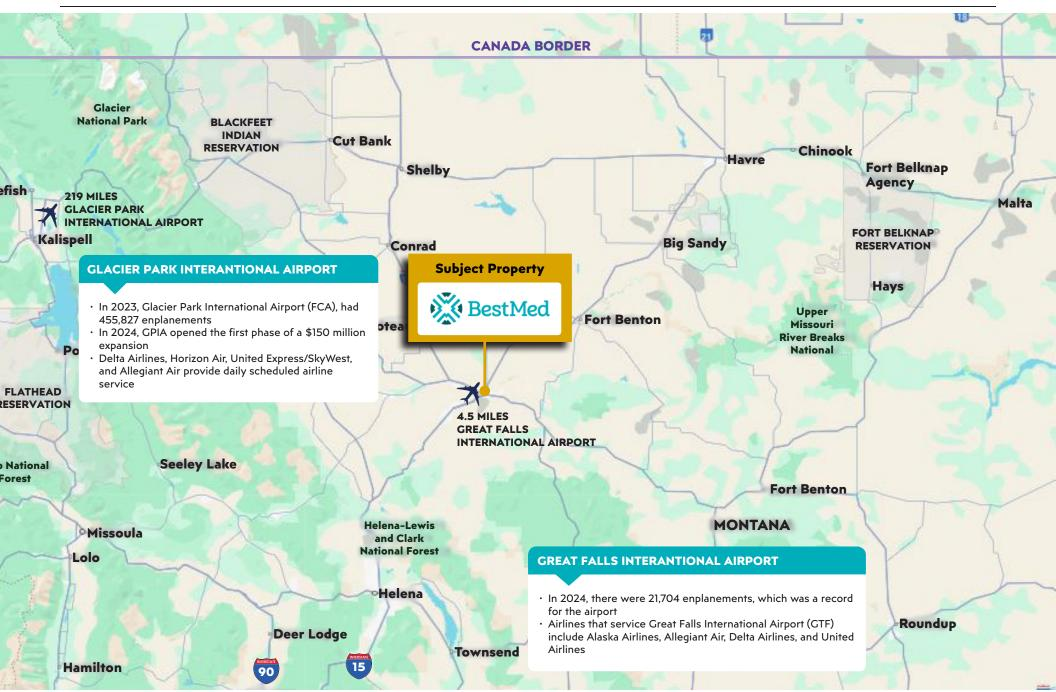














GREAT FALLS

- Great Falls straddles the Missouri River and is known as the "Electric City" because of its numerous dams and power plants. Great Falls is just over 60,000 people is centrally located and home to an international airport.
- Nestled in between 4 mountain ranges, 3 rivers, 2 wilderness areas and 1 wildlife refuge, adventure is easily
 accessible in every direction.
- The 3rd largest city in the state, boasts an extensive hiking and biking trail system along the river, in addition to three golf courses, three disc golf courses, one of the top 5 skate parks in the northwest, a water park, a 15-field soccer park, a minor-league baseball stadium, an extensive system of city parks, two state parks, and one national wildlife refuge.
- · Giant Springs is located in Great Falls, Montana's Giant Springs Heritage Park. Heritage Park also features Rivers Edge Trail, Visitor Center, and Roe River (the shortest river in the world!)
- Many of our local restaurants specialize in farm to table practices, like Harvest Craft Kitchen and Roadhouse
 Diner. Even our craft beer is a fresh as it can be, and the localist.
- The Great Falls Symphony and its resident chamber ensembles have a strong presence in the community. Great Falls is known as the Western Art Capital, and it also boasts a dynamic contemporary art museum.
- Enjoy a stroll through historic downtown and be met by larger than life statues, arches, and murals created by internationally renowned and local artists.
- Great Falls is known for its good schools and for being a safe place to raise a family. The sane pace of living and
 lower cost of living make it a wonderful place to call home. Its affordable housing market didn't reach the highs
 much of the country experienced and therefore remains strong.
- Great Falls is a popular tourist destination in Montana, with one million overnight visitors annually, who spend an estimated \$185 million while visiting, according to the Great Falls Montana Tourism group.












POPULATION	1-MILE	3-MILE	5-MILE
2010 Population	10,061	54,211	66,303
2020 Population	9,938	54,881	68,763
2023 Population	9,830	54,871	68,879
2028 Population	9,869	55,707	69,955
HOUSEHOLDS			
2010 Households	4,795	23,612	28,003
2020 Households	4,767	23,940	29,102
2023 Households	4,799	24,267	29,482
2028 Households	4,825	24,701	30,008
OWNER OCCUPIED HOUSING UNITS			
2010 Owner Occupied Housing Units	37.7%	58.6%	59.2%
2020 Owner Occupied Housing Units	36.0%	56.1%	56.8%
2023 Owner Occupied Housing Units	34.8%	56.1%	56.8%
2028 Owner Occupied Housing Units	34.4%	55.8%	56.6%
RENTER OCCUPIED HOUSING UNITS			
2010 Renter Occupied Housing Units	53.2%	35.2%	34.1%
2020 Renter Occupied Housing Units	51.8%	35.8%	35.6%
2023 Renter Occupied Housing Units	53.0%	35.9%	35.6%
2028 Renter Occupied Housing Units	52.9%	35.8%	35.7%
AVERAGE HOUSEHOLD INCOME	\$54,154	\$72,334	\$72,732



CONFIDENTIALITY & DISCLAIMER



Exclusively Listed by:

Dominic Sulo

Senior Managing Director CHICAGO OAKBROOK Tel: (630) 570-2171 DSulo@marcusmillichap.com License: IL 475.134920

Co-Listed With:

Chad Lieber

Vice President Tel: (619) 489-9004 Chad.Lieber@srsre.com License: IL 475.163385

Broker of Record:

Adam Christofferson Regional Manager License: RRE-BRO-LIC-15748

Marcus & Millichap
Oakbrook, IL
1 Mid America Plaza #200
Oakbrook Terrace, IL 60181
P: +1 630-570-2200

Information contained in the following Marketing Brochure is proprietary and strictly confidential. It is intended to be reviewed only by the party receiving it from Marcus & Millichap and should not be made available to any other person or entity without the written consent of Marcus & Millichap. This Marketing Brochure has been prepared to provide summary, unverified information to prospective purchasers, and to establish only a preliminary level of interest in the subject property. The information contained herein is not a substitute for a thorough due diligence investigation. Marcus & Millichap has not made any investigation, and makes no warranty or representation, with respect to the income or expenses for the subject property, the future projected financial performance of the property, the size and square footage of the property and improvements, the presence or absence of contaminating substances, PCB's or asbestos, the compliance with State and Federal regulations, the physical condition of the improvements thereon, or the financial condition or business prospects of any tenant, or any tenant's plans or intentions to continue its occupancy of the subject property. The information contained in this Marketing Brochure has been obtained from sources we believe to be reliable; however, Marcus & Millichap has not verified, and will not verify, any of the information contained herein, nor has Marcus & Millichap conducted any investigation regarding these matters and makes no warranty or representation whatsoever regarding the accuracy or completeness of the information provided. All potential buyers must take appropriate measures to verify all of the information set forth herein.

NON-ENDORSEMENT NOTICE

Marcus & Millichap is not affiliated with, sponsored by, or endorsed by any commercial tenant or lessee identified in this marketing package. The presence of any corporation's logo or name is not intended to indicate or imply affiliation with, or sponsorship or endorsement by, said corporation of Marcus & Millichap, its affiliates or subsidiaries, or any agent, product, service, or commercial listing of Marcus & Millichap, and is solely included for the purpose of providing tenant lessee information about this listing to prospective customers.

ALL PROPERTY SHOWINGS ARE BY APPOINTMENT ONLY. PLEASE CONSULT YOUR MARCUS & MILLICHAP AGENT FOR MORE DETAILS.

SPECIAL COVID-19 NOTICE

All potential buyers are strongly advised to take advantage of their opportunities and obligations to conduct thorough due diligence and seek expert opinions as they may deem necessary, especially given the unpredictable changes resulting from the continuing COVID-19 pandemic. Marcus & Millichap has not been retained to perform, and cannot conduct, due diligence on behalf of any prospective purchaser. Marcus & Millichap's principal expertise is in marketing investment properties and acting as intermediaries between buyers and sellers. Marcus & Millichap and its investment professionals cannot and will not act as lawyers, accountants, contractors, or engineers. All potential buyers are admonished and advised to engage other professionals on legal issues, tax, regulatory, financial, and accounting matters, and for questions involving the property's physical condition or financial outlook. Projections and pro forma financial statements are not guarantees and, given the potential volatility created by COVID-19, all potential buyers should be comfortable with and rely solely on their own projections, analyses, and decision-making.)

MARCUS & MILLICHAP HEREBY ADVISES ALL PROSPECTIVE PURCHASERS OF SINGLE TENANT NET LEASED PROPERTY AS FOLLOWS:

The information contained in this Marketing Brochure has been obtained from sources we believe to be reliable. However, Marcus & Millichap has not and will not verify any of this information, nor has Marcus & Millichap conducted any investigation regarding these matters. Marcus & Millichap makes no guarantee, warranty or representation whatsoever about the accuracy or completeness of any information provided.

As the Buyer of a single tenant property, it is the Buyer's responsibility to independently confirm the accuracy and completeness of all material information before completing any purchase. This Marketing Brochure is not a substitute for your thorough due diligence investigation of this investment opportunity. Marcus & Millichap expressly denies any obligation to conduct a due diligence examination of this Property for Buyer.

Any projections, opinions, assumptions or estimates used in this Marketing Brochure are for example only and do not represent the current or future performance of this property. The value of a single tenant property to you depends on factors that should be evaluated by you and your tax, financial and legal advisors.

Buyer and Buyer's tax, financial, legal, and construction advisors should conduct a careful, independent investigation of any single tenant property to determine to your satisfaction

with the suitability of the property for your needs.

Like all real estate investments, this investment carries significant risks. Buyer and Buyer's legal and financial advisors must request and carefully review all legal and financial documents related to the property and tenant. While the tenant's past performance at this or other locations is an important consideration, it is not a guarantee of future success. Similarly, the lease rate for some properties, including newly-constructed facilities or newly-acquired locations, may be set based on a tenant's projected sales with little or no record of actual performance, or comparable rents for the area. Returns are not guaranteed; the tenant and any guarantors may fail to pay the lease rent or property taxes, or may fail to comply with other material terms of the lease; cash flow may be interrupted in part or in whole due to market, economic, environmental or other conditions. Regardless of tenant history and lease guarantees, Buyer is responsible for conducting his/her own investigation of all matters affecting the intrinsic value of the property and the value of any long-term lease, including the likelihood of locating a replacement tenant if the current tenant should default or abandon the property, and the lease terms that Buyer may be able to negotiate with a potential replacement tenant considering the location of the property, and Buyer's legal ability to make alternate use of the property.

By accepting this Marketing Brochure you agree to release Marcus & Millichap Real Estate Investment Services and hold it harmless from any kind of claim, cost, expense, or liability arising out of your investigation and/or purchase of this single tenant property.